

NTLD-350/700MA-WP

Project :	Date :
Cat. No. :	Type :
Notes:	Volts:



E301933 Class II led driver constant current



SELECTION GUIDE

NTLD350MA-WP 100-240Vac / 1-8W 350ma Constant Current LED driver NTLD700MA-WP 100-240Vac / 3-9W 700ma Constant Current LED driver

Constant current Led driver Class II 350/700MA wall plug



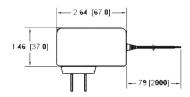
ELECTRICAL CHARACTERISTICS


Parameter	Symbol	NTLD350MA-WP	NTLD700MA-WP
Input Voltage Input Frequency Output Voltage Output Power Output Current	Vin	100V-240Vac	100V-240Vac
	F	50Hz/60Hz	50Hz/60Hz
	Vo	3-36Vdc	3-21Vdc
	Po	1-8W	3-9W
	Io	350ma±6%	700ma±6%

ENVIRONMENTAL RATINGS

Parameter	Symbol	Minimum	Maximum
Operating temperature	Тор	-10°C	+40°C
Storage temperature	Tst	-20°C	+80°C

MECHANICAL DIMENSIONS (mm & inches)



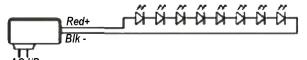


CONFITURATION ARRAYS WHEN USING HI POWER LEDS

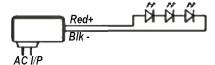
with the 350ma output current

with the 700 ma output current

NTLD350MA-WP driver at 350ma/LED: from 1 to 8 LEDs in series



NTLD700MA-WP driver at 700ma/LED: from 1 to LEDs in series



Natech Industrie

3154 boulevard Industriel, Laval, QC, H7L 4P7 T: (450) 629-1169, F: (450) 629-1168, www.natechlighting.com, info@natechlighting.com